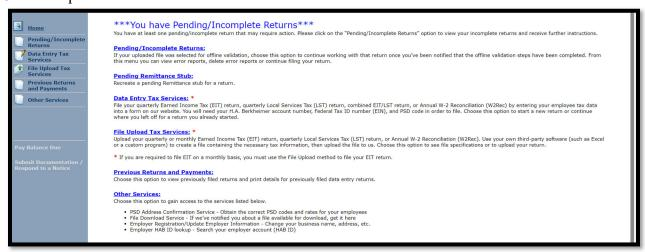


## **W2-R Annual Reconciliation**

## Earned Income Tax Withheld From Wages e-File using Our Upload Service

- The service is available to all employers that are not required to file monthly and use the upload option.
- We <u>DO NOT</u> need the hard copy W2s mailed to us.
- If hard copy W2s are needed, we will write for them.
- 1. Go to our **Employer Electronic Filing Site**.
- 2. Review the 4 filing formats.
  - a CSV File a sample report is on page 4.
  - b Federal File
  - c PA Standard (EFW2-PA)
  - d EFW2 File
- 3. Create a report using 1 of the 4 different formats.
- 4. Create an account or login.
  - a If you do not already have an account, click on create a new account.
  - b If you already have an account, enter your email and password and login.
- 5. File Upload Tax Services





6. W-2 Rec – Upload My Annual W-2 Reconciliation File



- 7. Complete the require fields indicated by an \*
- 8. Continue

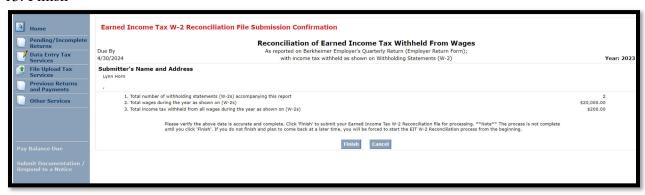




- 9. Review the information.
- 10. Answer the question.
- 11. Continue



- 12. Review the information.
- 13. Finish

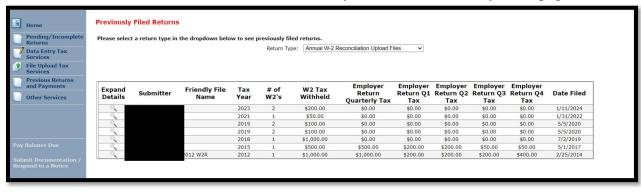




## 14. Confirmation Number is displayed and emailed.



The return information can be found on the Previously Filed Returns and Payments page.



## File Path – Sample of the CSV format

